# **Appendix G**

**Construction Dust Monitoring** 

UGRO

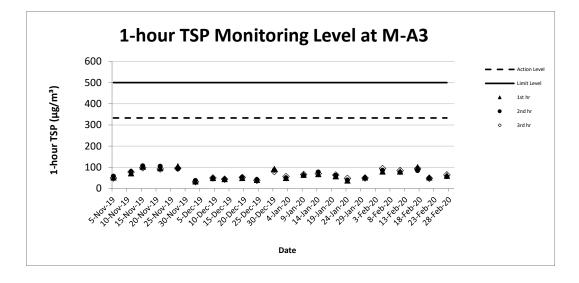
**Results and Meteorological** 

Observations

## 1-hour TSP Monitoring Result for Contract No. HY/2018/08 Central Kowloon Route – Central Tunnel

| 1-hour TSP (μg/m³) |            |           |        |        |         |        |       |         |  |  |  |
|--------------------|------------|-----------|--------|--------|---------|--------|-------|---------|--|--|--|
|                    |            |           |        |        |         | Action | Limit |         |  |  |  |
| Date               | Start Time | 1st hr    | 2nd hr | 3rd hr | Average | Level  | Level | Weather |  |  |  |
| 5-Feb-20           | 09:00      | 80        | 86     | 94     | 87      |        |       | Fine    |  |  |  |
| 11-Feb-20          | 08:55      | 80        | 76     | 84     | 80      |        |       | Fine    |  |  |  |
| 17-Feb-20          | 09:00      | 101       | 84     | 94     | 93      | 333    | 500   | Fine    |  |  |  |
| 21-Feb-20          | 09:33      | 52        | 48     | 48     | 50      |        |       | Sunny   |  |  |  |
| 27-Feb-20          | 10:10      | 60        | 56     | 64     | 60      |        |       | Fine    |  |  |  |
|                    | Average    | 74        |        |        |         |        |       |         |  |  |  |
|                    | Max        | 101<br>48 |        |        |         |        |       |         |  |  |  |
|                    | Min        |           |        |        |         |        |       |         |  |  |  |

#### M-A3 - SKH Tsoi Kung Po Secondary School

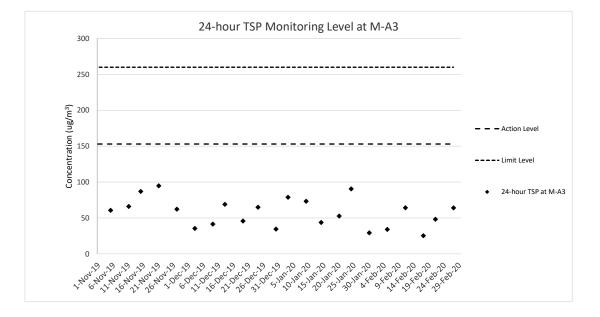


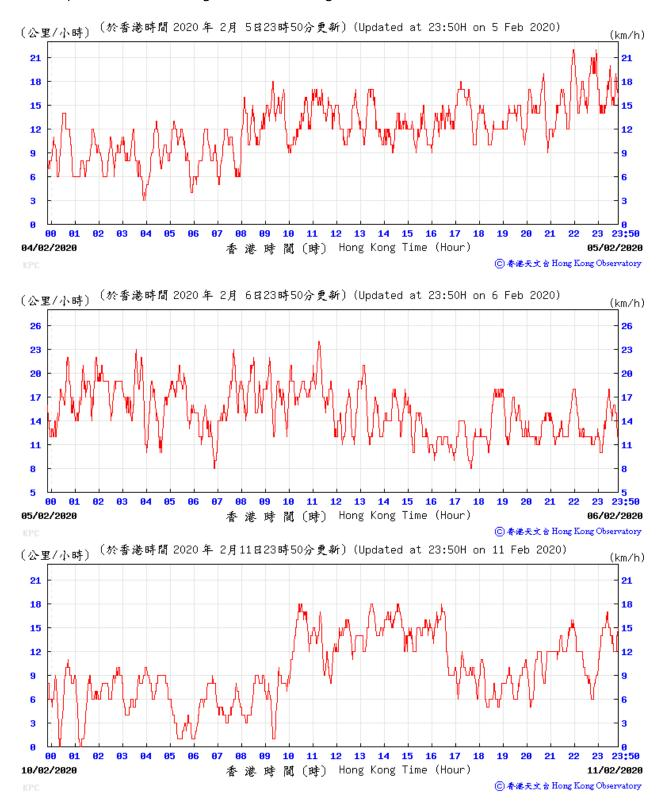
#### 24-hour TSP Monitoring Result for Contract No. HY/2018/08 Central Kowloon Route – Central Tunnel

| Start Date | Weather Air<br>Tempera<br>Condition (K) | Air<br>Temperature | emperature Pressure, | Filter Weight (g) |        | Particulat<br>e | Sampling<br>Time | Flow Rate<br>(m <sup>3</sup> /min.) |       | Average<br>flow | Total<br>volume   | Conc.                | Action<br>Level      | Limit<br>Level       |
|------------|---|--------------------|----------------------|-------------------|--------|-----------------|------------------|-------------------------------------|-------|-----------------|-------------------|----------------------|----------------------|----------------------|
|            |   | (K)                |                      | Initial           | Final  | weight (g)      | (hrs)            | Initial                             | Final | (m³/min)        | (m <sup>3</sup> ) | (ug/m <sup>3</sup> ) | (ug/m <sup>3</sup> ) | (ug/m <sup>3</sup> ) |
| 5-Feb-20   | Fine                                    | 290.5              | 765.5                | 2.6903            | 2.7293 | 0.0390          | 24               | 0.81                                | 0.79  | 0.80            | 1148.8            | 34                   |                      |                      |
| 11-Feb-20  | Fine                                    | 290.6              | 765.4                | 2.6960            | 2.7729 | 0.0769          | 24               | 0.81                                | 0.86  | 0.83            | 1199.0            | 64                   |                      |                      |
| 17-Feb-20  | Fine                                    | 286.6              | 769.7                | 2.6970            | 2.7313 | 0.0343          | 24               | 1.03                                | 0.86  | 0.95            | 1361.5            | 25                   | 153                  | 260                  |
| 21-Feb-20  | Sunny                                   | 291.9              | 770.1                | 2.7150            | 2.7949 | 0.0799          | 24               | 1.16                                | 1.14  | 1.15            | 1657.1            | 48                   |                      |                      |
| 27-Feb-20  | Fine                                    | 296.3              | 764.8                | 2.6913            | 2.8291 | 0.1378          | 24               | 1.50                                | 1.49  | 1.49            | 2151.0            | 64                   | 64                   |                      |
|            |   |                    |                      |                   |        |                 |                  |                                     |       |                 | Min               | 25                   |                      |                      |
|            |   |                    |                      |                   |        |                 |                  |                                     |       |                 | Max               | 64                   |                      |                      |
|            |   |                    |                      |                   |        |                 |                  |                                     |       |                 | Average           | 47                   |                      |                      |

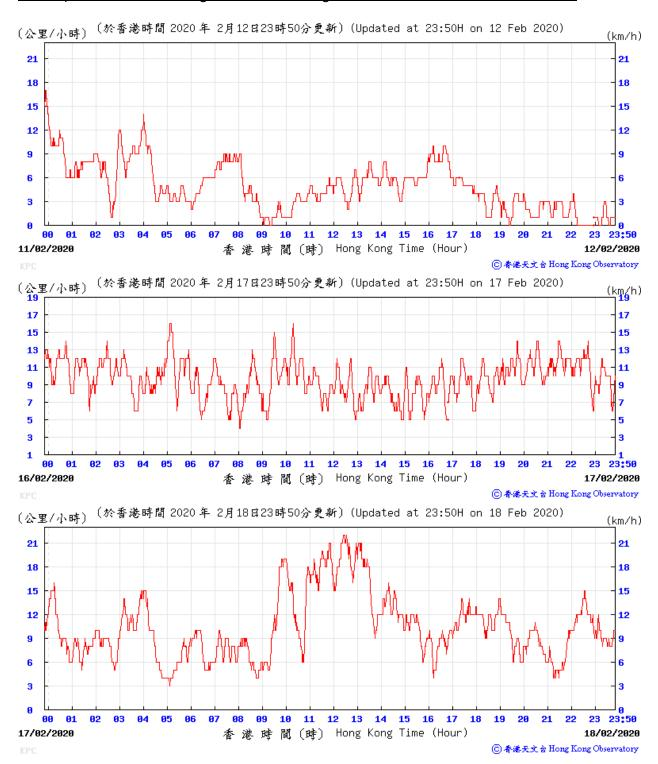
#### M-A3 - SKH Tsoi Kung Po Secondary School

Note: <u>Underline</u>: Exceedance of Action Level <u>Underline and Bold</u>: Exceedance of Limit Level

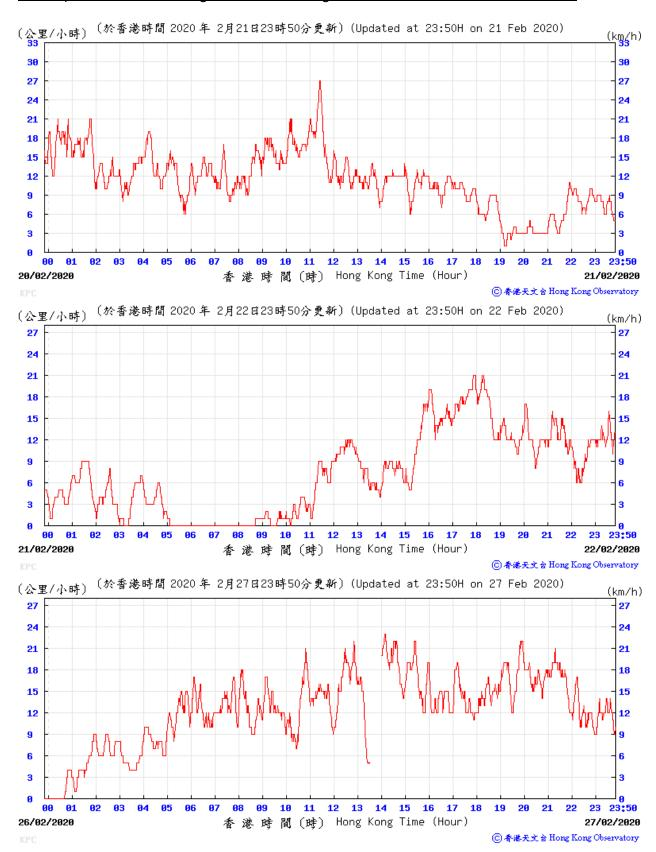




Wind Speed recorded at King's Park Meteorological Station on 5, 6 and 11 Feb 2020



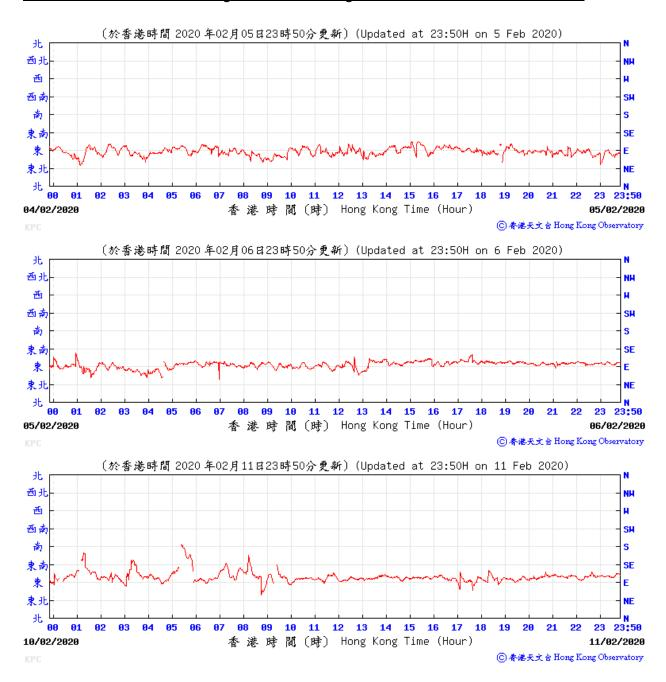
Wind Speed recorded at King's Park Meteorological Station on 12, 17 and 18 Feb 2020



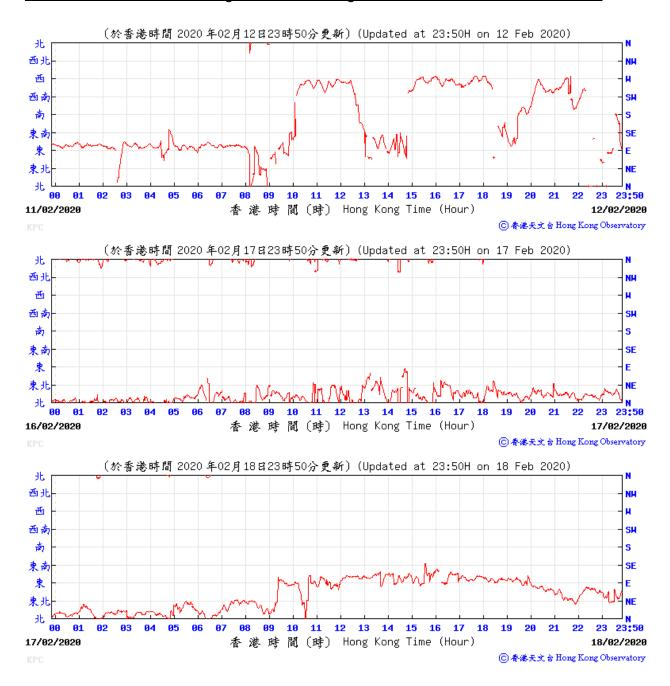
Wind Speed recorded at King's Park Meteorological Station on 21, 22 and 27 Feb 2020



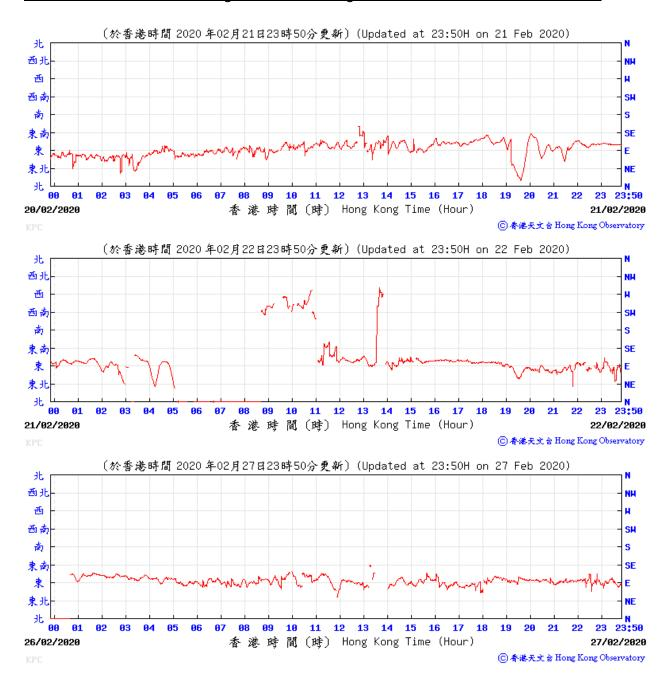
### Wind Speed recorded at King's Park Meteorological Station on 28 Feb 2020



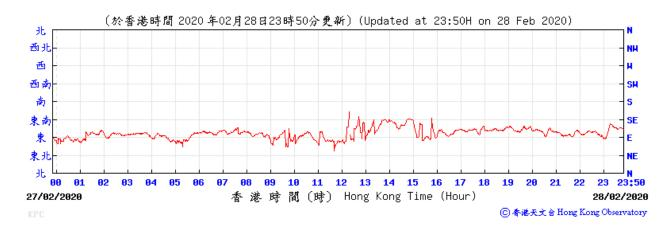
Wind Direction recorded at King's Park Meteorological Station on 5, 6 and 11 Feb 2020



Wind Direction recorded at King's Park Meteorological Station on 12, 17 and 18 Feb 2020



Wind Direction recorded at King's Park Meteorological Station on 21, 22 and 27 Feb 2020



Wind Direction recorded at King's Park Meteorological Station on 28 Feb 2020